Status of the ACES retroreflector modification and the time transfer via Satellite Laser Ranging and optical fiber links

Bauer, S.¹, Schnatz, H.², Steingötter, I.³, Kreimer, J.⁴, Schreiber, U.⁵

¹GFZ Potsdam, Germany, ²PTB Braunschweig, Germany ³Carl Zeiss Jena, Germany, ⁴Airbus Defence and Space, Immenstaad, Germany, ⁵TU München, Germany



Slide 01 – S. Bauer et al. – GFZ actions update for ACES – ACES workshop, TU Munich, Germany, 22nd – 23rd October 2018.

Content

- ACES retroreflector modification
- Optical link PTB GFZ ACES
- Optical link PTB GFZ (– ACES) Poland
- Updated detector at GFZ SLR station
- Updated GFZ SLR station system delay
- Updated GFZ SLR station time and frequency comparison stability





ACES Retroreflector modification

- Spacecraft automatically approaching and docking the ISS use predefined retroreflector pattern
- To avoid confusion, ACES retroreflector needs to be non-detectable for approaching spacecraft
- Thus an optical layer is added
- Layer is optimized for transmission at 532 nm
- Several higher wavelengths will not be transmitted retroreflector with added
- However, this agrees with the ELT detector wavelength of 532 nm

So 532 nm will be the wavelength for SLR to ELT/ACES



d retroreflector with added optical filter layer. Layer is optimized for transmission of 532 nm. Reflector diameter is approx. 38 mm.

HELMHOIT7

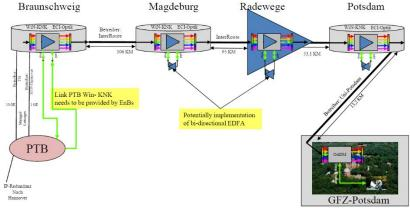


Optical link PTB – GFZ – ACES

- Ongoing discussion with DFN about an optical link fiber link between PTB and
- Link can be established, negotiations about
 - For how long is the link required and possible
 - Where to put amplifiers (bidirectional EDFAs)
 - Costs and financing
- Transferring
 - 1.5 µm optical carrier frequency referenced to the PTB Sr-optical lattice clock to GFZ and conversion to 10 MHz locally at the station
 - Time is under discussion UTC(PTB)?
 - Transfer of frequency (and time) to ACES via SLR to ELT and with that world-wide

GFZ. Here a link with one fiber is pictured. At best there is a second fiber available for comparison. Magdeburg Radewege Potsdam GN.KNK FCLOntik

Example for an optical





Optical link PTB – GFZ (– ACES) – Poland

• Broader picture

- Connecting the existing Polish network to the existing EU network also via SLR

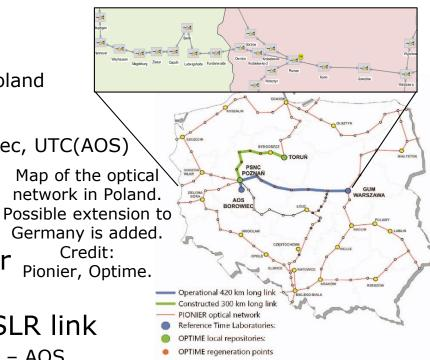
Connecting the existing Polish and EU fiber network from PTB to AOS via GFZ with fiber and SLR. Stations like Wettzell could also be connected via SLR. Credit: EURAMET, ESA, GFZ, NASA, AOS, BKG.





Optical link PTB – GFZ (– ACES) – Poland

- Idea
 - Extending optical link from PTB to GFZ to Poland
- Why connect the Polish network?
 - Cs-Fountain and SLR Station @ AOS Borowiec, UTC(AOS)
 - Cs-Fountain @ PSNC Poznan
 - Sr-optical lattice clock @ Torun
 - Cs clocks @ GUM, UTC(GUM)
- Possible clock comparison via fiber Credit: Pionier, Optime.
 - PTB AOS/PSNC/Torun
- Further, comparison of fiber and SLR link
 - (PTB -) GFZ AOS vs. (PTB -) GFZ ACES AOS






Updated detector at GFZ SLR station

- Successful optimization of the beam alignment in August 2018
- Improved signal rate and precision
- The Spad also improves
 - Station delay stability
 - Frequency comparison stability
 - Time comparison stability

GFZ Potsdam station detector package. The Spad is on the left and the PMT on the right side.



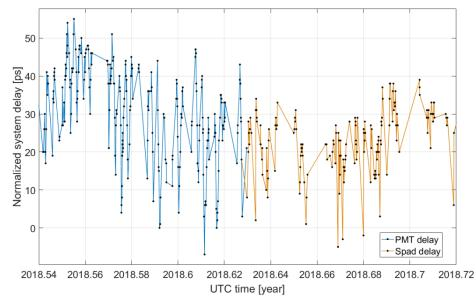
Comparison of GFZ Potsdam station detector parameters.

	Spad	РМТ
Quantum efficiency @ 532 nm	40 %	8 %
Data precision @ calibration	12 ps	48 ps
Applied filtering criteria	2.0 σ	2.5 σ
Active area diameter	0.1 mm	5 mm



Updated GFZ SLR station delay

GFZ Potsdam system delay over time for the PMT and the Spad detector. The delays from both detectors have been normalized for comparison.







Slide 08 – S. Bauer et al. – GFZ actions update for ACES – ACES workshop, TU Munich, Germany, 22nd – 23rd October 2018.

Updated GFZ SLR station delay

GFZ Potsdam system delay over time for the PMT and the Spad detector. The delays from both detectors have been normalized for comparison. Detail of the Spad Detail of the PMT detector station delay. detector station delay. [bs] 50 Normalized system delay [ps] delay 40 30 system 20 Normalized 0 -10 PMT delay -PMT delay Spad delay Spad delay 2018.59 2018.6 2018.61 2018.58 2018.62 2018.64 2018.66 2018. 2018.67 2018.68 2018.69 2018 F UTC time [year] UTC time [year] UTC time [year]

Daily change \approx 40 ps

GFZ

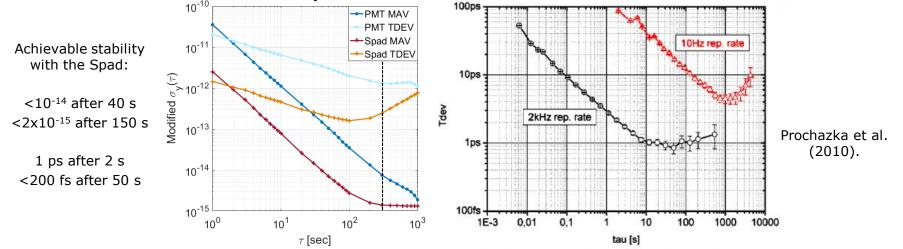
Helmholtz Centre

Daily change \approx 10 ps

Slide 09 – S. Bauer et al. – GFZ actions update for ACES – ACES workshop, TU Munich, Germany, 22nd – 23rd October 2018.

Updated GFZ SLR station time and frequency stability

- Spad allows for a better time & frequency comparison stability
- ELT detector stability measured in 2010 is met & outperformed





POT3 station time and frequency transfer stability for the PMT and the Spad. Time deviation (TDEV) is given in seconds. Approx. max SLR pass length (\approx 5 min) to ISS/ACES/ELT is shown with the dashed line.

Fig. 5. The timing resolution and stability (T_{DEV}) of the ELT photon counting detectors together with the entire laser ranging signal loop. The upper curve (triangles) corresponds to the 10 Hz repetition rate operation and modest resolution timing system. The lower curve (circles) corresponds to the operation with repetition rate of 2 kHz and the top performance laser ranging system (SLR Graz, Austria).

Summary

- Optical filter layer is added to the ACES retroreflectors
- 532 nm will be the wavelength for SLR to ELT/ACES
- Talking to DFN about the details of the optical PTB to GFZ link
- Discussion about extension of this link to Poland
 - Comparison of PTB clock to various clocks in Poland
 - Comparison and validation of fiber optical and SLR link between GFZ and AOS Borowiec
- Compared to the PMT, with the Spad at GFZ Potsdam station the
 - Performance is improved (signal rate), Measurement precision is reduced
 - System delay stability is better (10 ps per day)
 - Frequency comparison stability is better ($<10^{-14}$ after 40 s, $<2x10^{-15}$ after 150 s)
 - Time comparison stability is better (1 ps after 2 s, <200 fs after 50 s)



Thank you!



